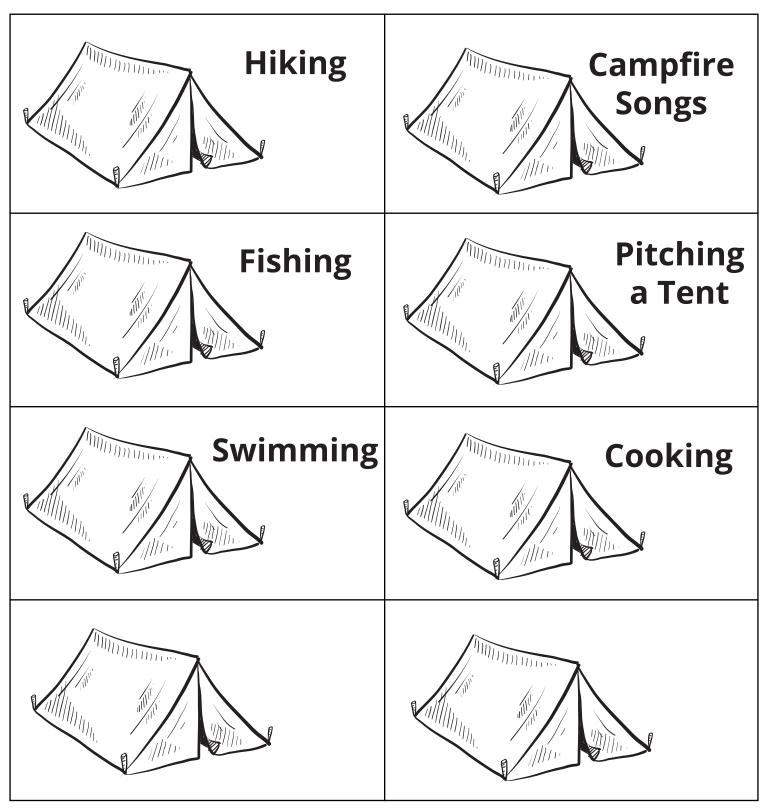
## **Camp Activity Charades**

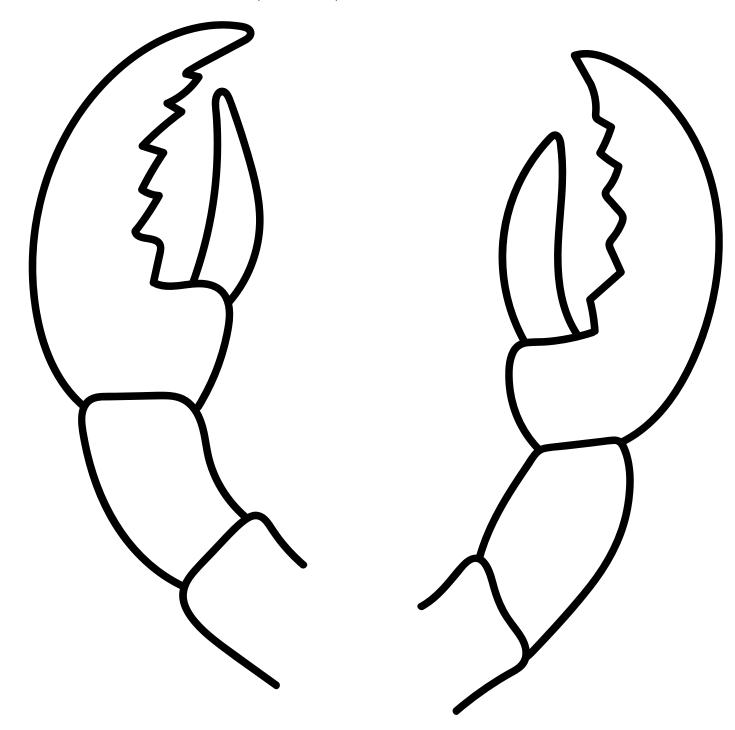
Cut out the cards and place them into a bag. Have the children pick a card from the bag and act out the activity. Use the blank cards to write your own activities!





### **Maine Lobster**

Cut a paper plate in half and paint the halves red. Add googly eyes in the middle. Paint these claws and cut them out. Glue them on the curved side of the plate to complete the lobster.





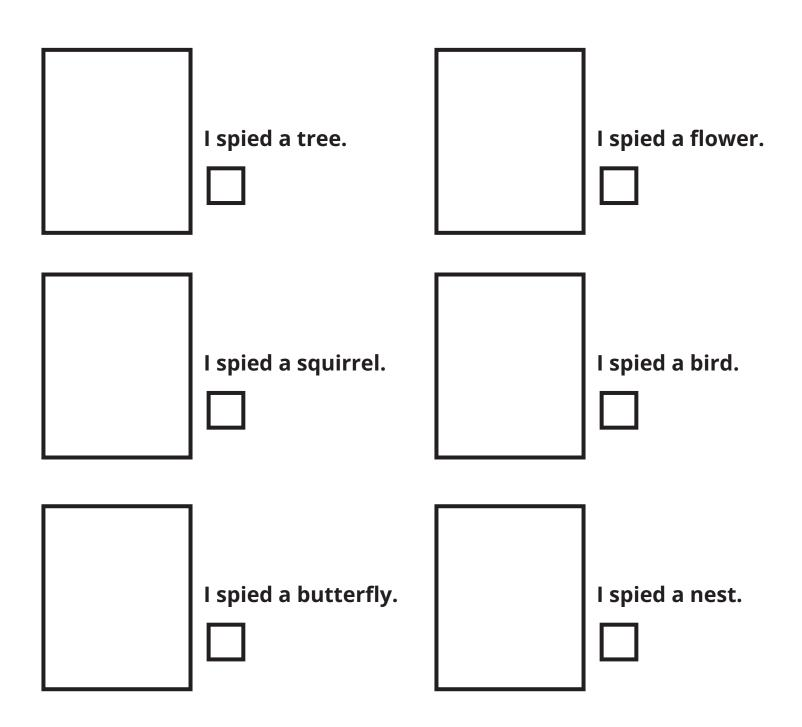
#### **Textured Orca**

Cut out the template and have the children use black paint on the parts marked with a number 1. Then have the children glue white felt mosaic pieces that they have cut out onto the parts marked with a number 2. Add a googly eye to finish.

ASSOCIATION This institution is an equal opportunity provider.

### **Nature Eye Spy**

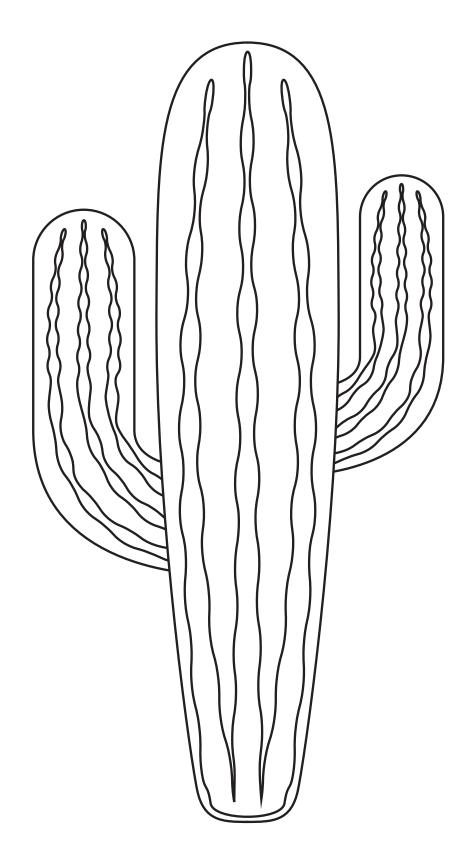
Use this checklist when going on a nature walk. Children can check off when they spot something and also draw what they saw.






# **Fork Painting**

Color the cactus lightly. Dip a plastic fork into paint and use it to stamp on the needles with the fork tines.






My Pretty Pineapple Help the children glue torn bits of yellow tissue paper to the pineapple. Then have them trace their hand on top of the pineapple to create a stem. Color or paint the stem green.





**Baid Eagles** Glue white feathers onto the head of the eagle and brown feathers on the neck and body.





# **Ribbit Ribbit**

After folding a paper plate in half, glue the arms and tongue inside the plate fold. Then, glue the legs to the curved side back of the plate. Glue googly eyes to the top of the plate.

